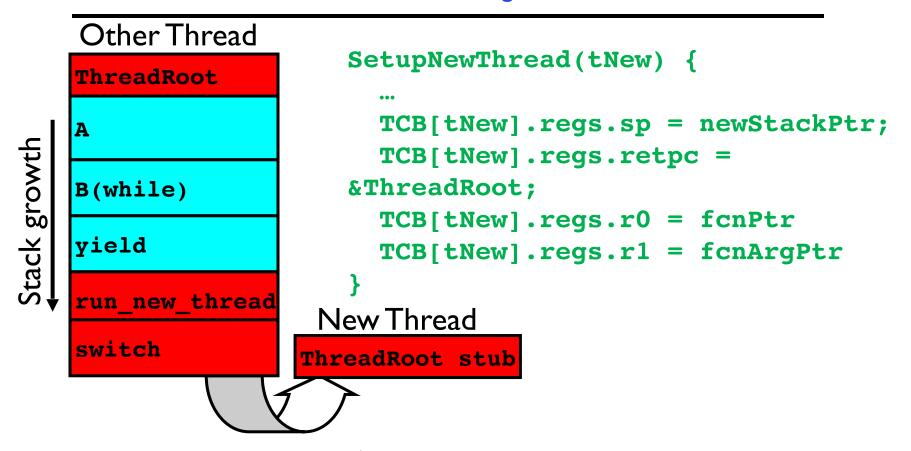
CS162
Operating Systems and Systems Programming Lecture 6

Synchronization: Locks and Semaphores

February I Ith, 2020 Prof. John Kubiatowicz http://cs162.eecs.Berkeley.edu

Acknowledgments: Lecture slides are from the Operating Systems course taught by John Kubiatowicz at Berkeley, with few minor updates/changes. When slides are obtained from other sources, a reference will be noted on the bottom of that slide, in which case a full list of references is provided on the last slide.

Recall: How does a thread get started?



- How do we make a new thread?
 - Setup TCB/kernel thread to point at new user stack and ThreadRoot code
 - Put pointers to start function and args in registers
 - This depends heavily on the calling convention (i.e. RISC-V vs x86)
- Eventually, run_new_thread() will select this TCB and return into beginning of ThreadRoot()

Recall: What does ThreadRoot() look like?

• ThreadRoot() is the root for the thread routine:

```
ThreadRoot(fcnPTR,fcnArgPtr) {
    DoStartupHousekeeping();
    UserModeSwitch(); /* enter user mode */
    Call fcnPtr(fcnArgPtr);
    ThreadFinish();
}
ThreadRoo
Thread Co
```

- Startup Housekeeping
 - Includes things like recording start time of thread
 - Other statistics
- Stack will grow and shrink with execution of thread
- Final return from thread returns into ThreadRoot()
 which calls ThreadFinish()
 - -ThreadFinish() wake up sleeping threads

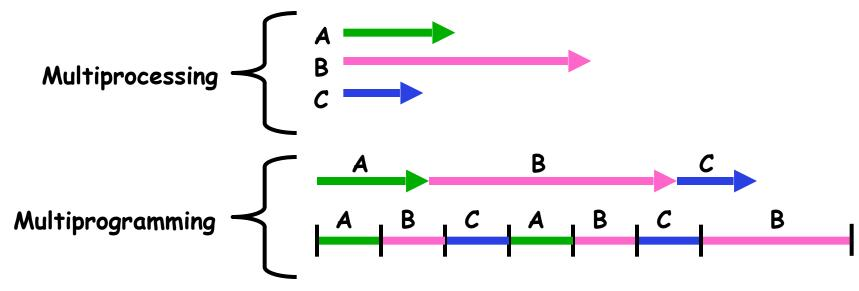
Thread Code
*fcnPtr()

Running Stack

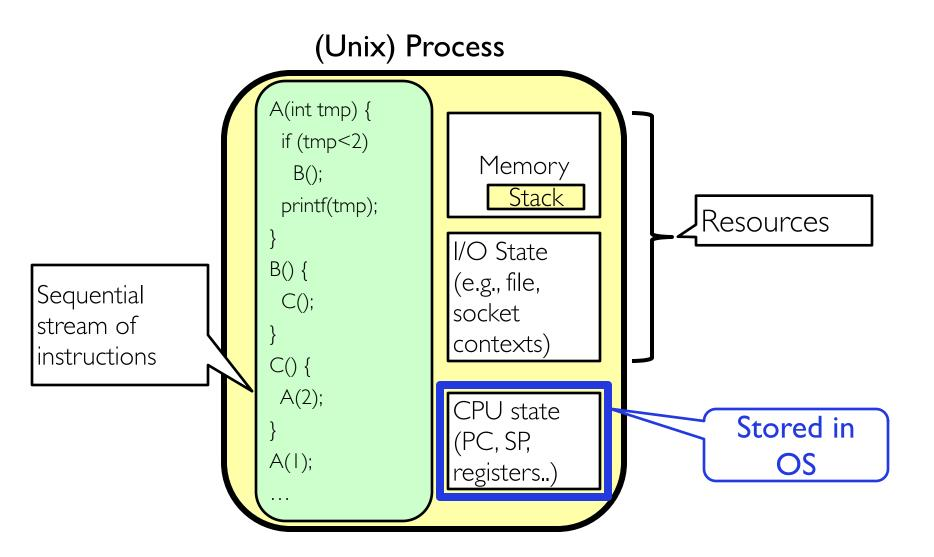
Recall: Multiprocessing vs Multiprogramming

- Remember Definitions:
 - Multiprocessing Multiple CPUs
 - Multiprogramming

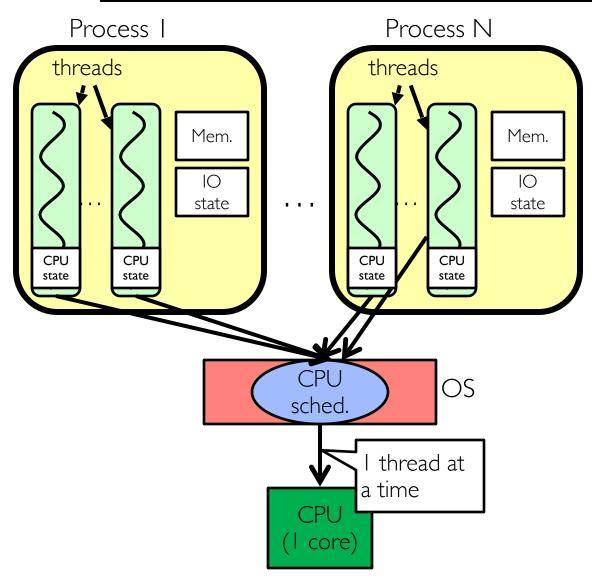
 Multiple Jobs or Processes
 - Multithreading ■ Multiple threads per Process
- What does it mean to run two threads "concurrently"?
 - Scheduler is free to run threads in any order and interleaving: FIFO, Random, . . .
 - Dispatcher can choose to run each thread to completion or time-slice in big chunks or small chunks



Recall: Process

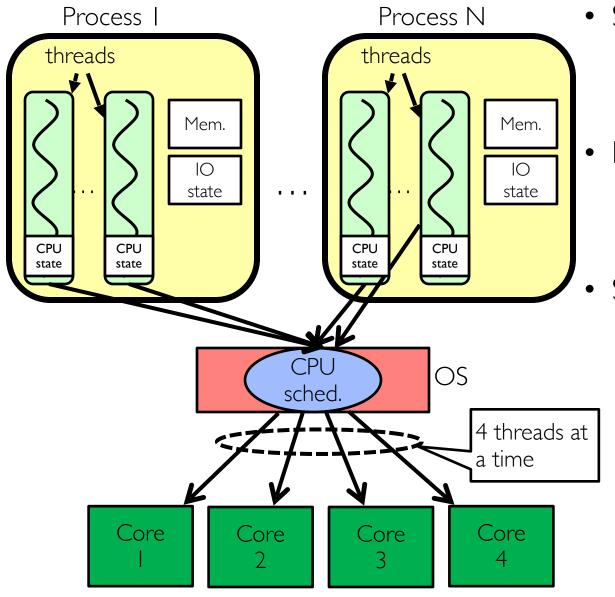


Recall: Processes vs. Threads



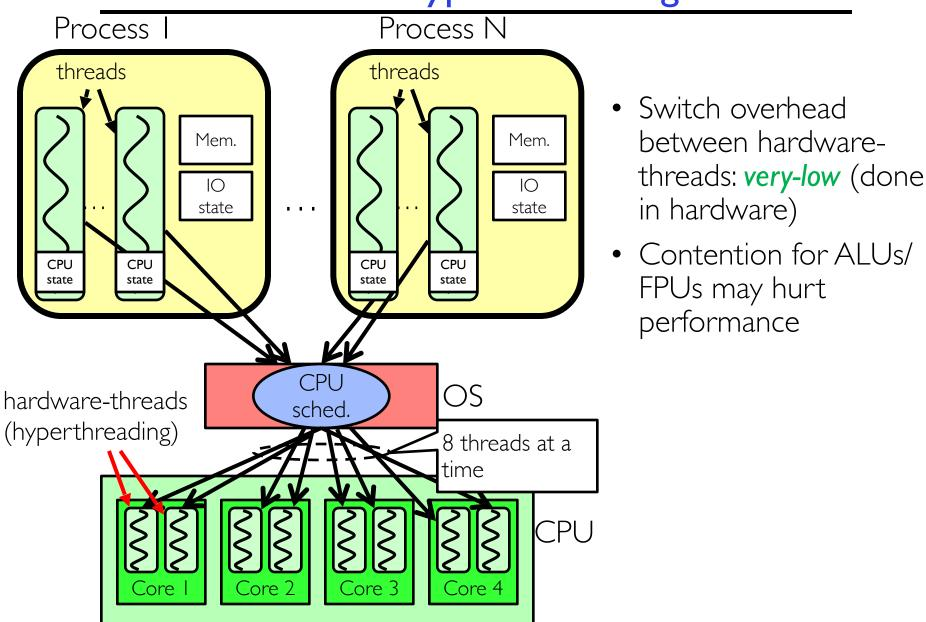
- Switch overhead:
 - Same process: low
 - Different proc.: high
- Protection
 - Same proc: low
 - Different proc: high
- Sharing overhead
 - Same proc: med
 - Different proc: high
 - Note that sharing always involves at least a context switch!

Recall: Processes vs. Threads (Multi-Core)



- Switch overhead:
 - Same process: low
 - Different proc.: med
 - Protection
 - Same proc: low
 - Different proc: med
 - Sharing overhead
 - Same proc: low
 - Different proc: med
 - May not need to switch a all!

Recall: Hyper-Threading



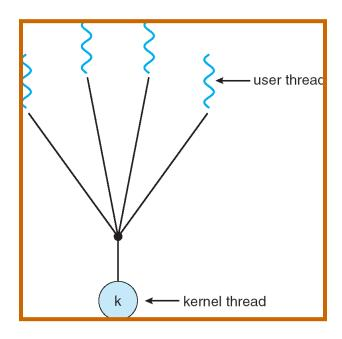
Kernel versus User-Mode Threads

- We have been talking about kernel threads
 - Native threads supported directly by the kernel
 - Every thread can run or block independently
 - One process may have several threads waiting on different things
- Downside of kernel threads: a bit expensive
 - Need to make a crossing into kernel mode to schedule
- Lighter weight option: User level Threads

User-Mode Threads

Lighter weight option:

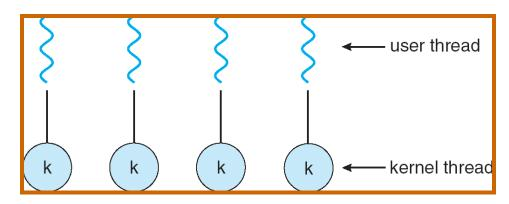
- User program provides scheduler and thread package
- May have several user threads per kernel thread
- User threads may be scheduled non-preemptively relative to each other (only switch on yield())
- Cheap

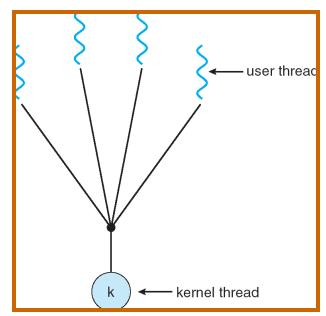


- Downside of user threads:
 - When one thread blocks on I/O, all threads block
 - Kernel cannot adjust scheduling among all threads
 - Option: Scheduler Activations
 - » Have kernel inform user level when thread blocks...

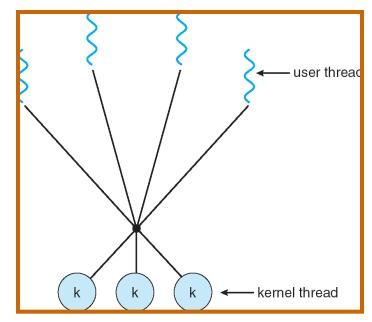
Some Threading Models

Simple One-to-One Threading Model (PINTOS!)





Many-to-One



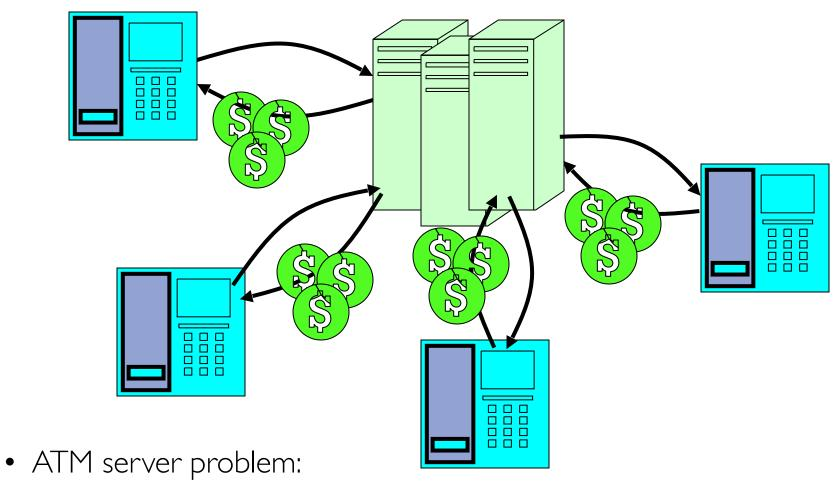
Many-to-Many

Classification

# threads # Per AS:	spaces:	Many
One	MS/DOS, early Macintosh	Traditional UNIX
Many	Embedded systems (Geoworks, VxWorks, JavaOS, etc) JavaOS, Pilot(PC)	Mach, OS/2, Linux Windows 10 Win NT to XP, Solaris, HP-UX, OS X

- Most operating systems have either
 - One or many address spaces
 - One or many threads per address space

Recall: ATM Bank Server



- Service a set of requests
- Do so without corrupting database
- Don't hand out too much money

Recall: ATM bank server example

 Suppose we wanted to implement a server process to handle requests from an ATM network:

```
BankServer() {
    while (TRUE) {
        ReceiveRequest(&op, &acctId, &amount);
        ProcessRequest(op, acctId, amount);
    }
}
ProcessRequest(op, acctId, amount) {
    if (op == deposit) Deposit(acctId, amount);
    else if ...
}
Deposit(acctId, amount) {
    acct = GetAccount(acctId); /* may use disk I/O */
    acct->balance += amount;
    StoreAccount(acct); /* Involves disk I/O */
}
```

- How could we speed this up?
 - More than one request being processed at once
 - Event driven (overlap computation and I/O)
 - Multiple threads (multi-proc, or overlap comp and I/O)

Recall: Can Threads Make This Easier?

- Threads yield overlapped I/O and computation without "deconstructing" code into non-blocking fragments
 - One thread per request
- Requests proceeds to completion, blocking as required:

```
Deposit(acctId, amount) {
  acct = GetAccount(actId);/* May use disk I/O */
  acct->balance += amount;
  StoreAccount(acct); /* Involves disk I/O */
}
```

• Unfortunately, shared state can get corrupted:

```
Thread I

load r1, acct->balance

load r1, acct->balance

add r1, amount2

store r1, acct->balance
```

Administrivia

• Anything?

Recall: Atomic Operations

- To understand a concurrent program, we need to know what the underlying indivisible operations are!
- Atomic Operation: an operation that always runs to completion or not at all
 - It is indivisible: it cannot be stopped in the middle and state cannot be modified by someone else in the middle
 - Fundamental building block if no atomic operations, then have no way for threads to work together
- On most machines, memory references and assignments (i.e. loads and stores) of words are atomic
- Many instructions are not atomic
 - Double-precision floating point store often not atomic
 - VAX and IBM 360 had an instruction to copy a whole array

Motivating Example: "Too Much Milk"

- Great thing about OS's analogy between problems in OS and problems in real life
 - Help you understand real life problems better
 - But, computers are much stupider than people
- Example: People need to coordinate:



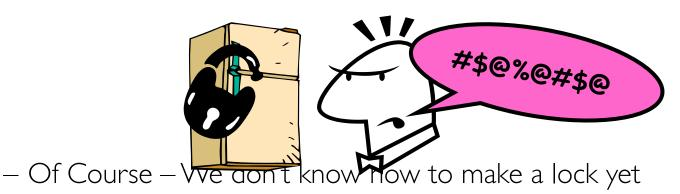
Time	Person A	Person B
3:00	Look in Fridge. Out of milk	
3:05	Leave for store	
3:10	Arrive at store	Look in Fridge. Out of milk
3:15	Buy milk	Leave for store
3:20	Arrive home, put milk away	Arrive at store
3:25		Buy milk
3:30		Arrive home, put milk away

Definitions

- Synchronization: using atomic operations to ensure cooperation between threads
 - For now, only loads and stores are atomic
 - We are going to show that its hard to build anything useful with only reads and writes
- Mutual Exclusion: ensuring that only one thread does a particular thing at a time
 - One thread excludes the other while doing its task
- Critical Section: piece of code that only one thread can execute at once. Only one thread at a time will get into this section of code
 - Critical section is the result of mutual exclusion
 - Critical section and mutual exclusion are two ways of describing the same thing

More Definitions

- Lock: prevents someone from doing something
 - Lock before entering critical section and before accessing shared data
 - Unlock when leaving, after accessing shared data
 - Wait if locked
 - » Important idea: all synchronization involves waiting
- For example: fix the milk problem by putting a key on the refrigerator
 - Lock it and take key if you are going to go buy milk
 - Fixes too much: roommate angry if only wants OJ





Too Much Milk: Correctness Properties

- Need to be careful about correctness of concurrent programs, since non-deterministic
 - Impulse is to start coding first, then when it doesn't work, pull hair out
 - Instead, think first, then code
 - Always write down behavior first
- What are the correctness properties for the "Too much milk" problem???
 - Never more than one person buys
 - Someone buys if needed
- Restrict ourselves to use only atomic load and store operations as building blocks

- Use a note to avoid buying too much milk:
 - Leave a note before buying (kind of "lock")
 - Remove note after buying (kind of "unlock")
 - Don't buy if note (wait)
- Suppose a computer tries this (remember, only memory read/write are atomic):

```
if (noMilk) {
  if (noNote) {
    leave Note;
    buy milk;
    remove note;
  }
}
```

- Use a note to avoid buying too much milk:
 - Leave a note before buying (kind of "lock")
 - Remove note after buying (kind of "unlock")
 - Don't buy if note (wait)
- Suppose a computer tries this (remember, only memory read/write are atomic):

```
Thread A
                              Thread B
if (noMilk) {
                              if (noMilk) {
                                 if (noNote) {
   if (noNote) {
     leave Note;
      buy Milk;
      remove Note;
                                     leave Note;
                                    buy Milk;
                                        remove Note;
```

- Use a note to avoid buying too much milk:
 - Leave a note before buying (kind of "lock")
 - Remove note after buying (kind of "unlock")
 - Don't buy if note (wait)
- Suppose a computer tries this (remember, only memory read/write are atomic):

```
if (noMilk) {
  if (noNote) {
    leave Note;
    buy milk;
    remove note;
  }
}
```

- Result?
 - Still too much milk but only occasionally!
 - Thread can get context switched after checking milk and note but before buying milk!
- Solution makes problem worse since fails intermittently
 - Makes it really hard to debug...
 - Must work despite what the dispatcher does!

- Clearly the Note is not quite blocking enough
 - Let's try to fix this by placing note first
- Another try at previous solution:

```
leave Note;
   if (noMilk) {
   if (noNote) {
      buy milk;
   }
}
remove Note;
```

- What happens here?
 - Well, with human, probably nothing bad
 - With computer: no one ever buys milk



- How about labeled notes?
 - Now we can leave note before checking
- Algorithm looks like this:


```
Thread A
leave note A;
if (noNote B) {
    if (noMilk) {
        buy Milk;
    }
}
remove note A;
```

```
Thread B
leave note B;
if (noNoteA) {
    if (noMilk) {
        buy Milk;
    }
}
remove note B;
```

- Does this work?
- Possible for neither thread to buy milk
 - Context switches at exactly the wrong times can lead each to think that the other is going to buy
- Really insidious:
 - Extremely unlikely this would happen, but will at worse possible time
 - Probably something like this in UNIX

Too Much Milk Solution #2: problem!





- I'm not getting milk, You're getting milk
- This kind of lockup is called "starvation!"

• Here is a possible two-note solution:

```
Thread A
leave note A;
while (note B) {\\X if (noNote A) {\\Y on Note A) {\\Y if (noMilk) { buy milk; } buy milk; }
}
remove note A;
```

- Does this work? Yes. Both can guarantee that:
 - It is safe to buy, or
 - Other will buy, ok to quit
- At **X**:
 - If no note B, safe for A to buy,
 - Otherwise wait to find out what will happen
- At Y:
 - If no note A, safe for B to buy
 - Otherwise, A is either buying or waiting for B to quit

Case I

• "leave note A" happens before "if (noNote A)"

```
happened
leave note A;
                               leave note B;
while (note B) {\\X before
                              if (noNote A) {\\Y
    do nothing;
                                   if (noMilk) {
                                       buy milk;
};
                               remove note B;
if (noMilk) {
    buy milk;
remove note A;
```

Case I

• "leave note A" happens before "if (noNote A)"

```
happened
leave note A;
                               leave note B;
while (note B) {\\X before
                              if (noNote A) {\\Y
                                   if (noMilk) {
    do nothing;
                                       buy milk;
};
                               remove note B;
if (noMilk) {
    buy milk;
remove note A;
```

Case I

• "leave note A" happens before "if (noNote A)"

```
happened
leave note A;
                                   leave note B;
while (note B) \{ \setminus X \}
                        before
                                   if (noNote A) {\\Y
                                           (noMilk) {
    do nothing;
                                             buy milk;
};
         Wait for note
         B to be
                                   remove note B;
         <u>Iremoved</u>
if (noMilk) {
    buy milk;
remove note A;
```

Case 2

• "if (noNote A)" happens before "leave note A"

```
leave note B;
                    happened
                               if (noNote A) {\\Y
                      before
                                   if (noMilk) {
leave note A;
                                        buy milk;
while (note B) {\\X
    do nothing;
};
                               remove note B;
if (noMilk) {
    buy milk;
remove note A;
```

Case 2

• "if (noNote A)" happens before "leave note A"

```
leave note B;
                    happened
                               if (noNote A) {\\Y
                      before
                                   if (noMilk) {
leave note A;
                                       buy milk;
while (note B) {\\X
    do nothing;
};
                               remove note B;
if (noMilk) {
    buy milk;
remove note A;
```

Case 2

• "if (noNote A)" happens before "leave note A"

```
leave note B;
                      happened
                                 if (noNote A) {\\Y
                       before
                                      if (noMilk) {
leave note A;
                                          buy milk;
while (note B) {\\X
    do nothing;
};
                                 remove note B;
         Wait for note B to be
          *removed
if (noMilk) {
    buy milk;
remove note A;
```

Solution #3 discussion

 Our solution protects a single "Critical-Section" piece of code for each thread:

```
if (noMilk) {
   buy milk;
}
```

- Solution #3 works, but it's really unsatisfactory
 - Really complex even for this simple an example
 - » Hard to convince yourself that this really works
 - A's code is different from B's what if lots of threads?
 - » Code would have to be slightly different for each thread
 - While A is waiting, it is consuming CPU time
 - » This is called "busy-waiting"
- There's a better way
 - Have hardware provide higher-level primitives than atomic load & store
 - Build even higher-level programming abstractions on this hardware support

- Suppose we have some sort of implementation of a lock
 - -lock.Acquire() wait until lock is free, then grab
 - -lock.Release() Unlock, waking up anyone waiting
 - These must be atomic operations if two threads are waiting for the lock and both see it's free, only one succeeds to grab the lock
- Then, our milk problem is easy:

```
milklock.Acquire();
if (nomilk)
    buy milk;
milklock.Release();
```

 Once again, section of code between Acquire() and Release() called a "Critical Section"

Where are we going with synchronization?

Programs	Shared Programs
Higher- level API	Locks Semaphores Monitors Send/Receive
Hardware	Load/Store Disable Ints Test&Set Compare&Swap

- We are going to implement various higher-level synchronization primitives using atomic operations
 - Everything is pretty painful if only atomic primitives are load and store
 - Need to provide primitives useful at user-level

How to Implement Locks?

- Lock: prevents someone from doing something
 - Lock before entering critical section and before accessing shared data
 - Unlock when leaving, after accessing shared data
 - Wait if locked
 - » Important idea: all synchronization involves waiting
 - » Should sleep if waiting for a long time
- Atomic Load/Store: get solution like Milk #3
 - Pretty complex and error prone
- Hardware Lock instruction
 - Is this a good idea?
 - What about putting a task to sleep?
 - » What is the interface between the hardware and scheduler?
 - Complexity?
 - » Done in the Intel 432
 - » Each feature makes HW more complex and slow



Naïve use of Interrupt Enable/Disable

- How can we build multi-instruction atomic operations?
 - Recall: dispatcher gets control in two ways.
 - » Internal: Thread does something to relinquish the CPU
 - » External: Interrupts cause dispatcher to take CPU
 - On a uniprocessor, can avoid context-switching by:
 - » Avoiding internal events
 - » Preventing external events by disabling interrupts
- Consequently, naïve Implementation of locks: LockAcquire { disable Ints; }
 LockRelease { enable Ints; }
- Problems with this approach:

 - Real-Time system—no guarantees on timing!
 - » Critical Sections might be arbitrarily long
 - What happens with I/O or other important events?
 - » "Reactor about to meltdown. Help?"



Better Implementation of Locks by Disabling Interrupts

 Key idea: maintain a lock variable and impose mutual exclusion only during operations on that variable

```
int value = FREE;
Acquire() {
                               Release() {
  disable interrupts;
                                  disable interrupts;
  if (value == BUSY) {
                                  if (anyone on wait queue) {
                                    take thread off wait queue
     put thread on wait queue;
                                    Place on ready queue;
    Go to sleep();
                                  } else {
     // Enable interrupts?
                                    value = FREE;
  } else {
    value = BUSY;
                                  enable interrupts;
  enable interrupts;
```

New Lock Implementation: Discussion

- Why do we need to disable interrupts at all?
 - Avoid interruption between checking and setting lock value
 - Otherwise two threads could think that they both have lock

```
Acquire() {
    disable interrupts;
    if (value == BUSY) {
        put thread on wait queue;
        Go to sleep();
        // Enable interrupts?
    } else {
        value = BUSY;
    }
    enable interrupts;
}

Critical
Section
```

- Note: unlike previous solution, the critical section (inside Acquire()) is very short
 - User of lock can take as long as they like in their own critical section: doesn't impact global machine behavior
 - Critical interrupts taken in time!

enable interrupts;

 What about re-enabling ints when going to sleep? Acquire() { disable interrupts; if (value == BUSY) { **Enable Position** put thread on wait queue; Go to sleep(); } else { value = BUSY; enable interrupts; Before Putting thread on the wait queue?

- Before Putting thread on the wait queue?
 - Release can check the queue and not wake up thread

 What about re-enabling ints when going to sleep? Acquire() { disable interrupts; if (value == BUSY) { put thread on wait queue; **Enable Position** Go to sleep(); } else { value = BUSY; enable interrupts; Before Putting thread on the wait queue?

- Release can check the queue and not wake up thread
- After putting the thread on the wait queue

What about re-enabling ints when going to sleep?
 Acquire() {
 disable interrupts;
 if (value == BUSY) {

Enable Position

```
put thread on wait queue;
  Go to sleep();
} else {
  value = BUSY;
}
enable interrupts;
```

- Before Putting thread on the wait queue?
 - Release can check the queue and not wake up thread
- After putting the thread on the wait queue
 - Release puts the thread on the ready queue, but the thread still thinks it needs to go to sleep
 - Misses wakeup and still holds lock (deadlock!)

- Before Putting thread on the wait queue?
 - Release can check the queue and not wake up thread
- After putting the thread on the wait queue
 - Release puts the thread on the ready queue, but the thread still thinks it needs to go to sleep

enable interrupts;

- Misses wakeup and still holds lock (deadlock!)
- Want to put it after **sleep()**. But how?

How to Re-enable After Sleep()?

- In scheduler, since interrupts are disabled when you call sleep:
 - Responsibility of the next thread to re-enable ints
 - When the sleeping thread wakes up, returns to acquire and re-enables interrupts

Thread A Thread B disable ints sleep sleep return enable ints context disable int sleep switch sleep return enable ints

Atomic Read-Modify-Write Instructions

- Problems with previous solution:
 - Can't give lock implementation to users
 - Doesn't work well on multiprocessor
 - » Disabling interrupts on all processors requires messages and would be very time consuming
- Alternative: atomic instruction sequences
 - These instructions read a value and write a new value atomically
 - Hardware is responsible for implementing this correctly
 - » on both uniprocessors (not too hard)
 - » and multiprocessors (requires help from cache coherence protocol)
 - Unlike disabling interrupts, can be used on both uniprocessors and multiprocessors

Examples of Read-Modify-Write

```
/* most architectures */
test&set (&address) {
    result = M[address];
                             // return result from "address" and
    M[address] = 1;
                             // set value at "address" to 1
    return result;
swap (&address, register) { /* x86 */
    M[address] = register;
                            // value at "address"
    register = temp;
compare&swap (&address, reg1, reg2) { /* 68000 */
    if (reg1 == M[address]) { // If memory still == reg1,
       M[address] = reg2; // then put reg2 => memory
        return success;
    } else {
                             // Otherwise do not change memory
       return failure;
load-linked&store-conditional(&address) { /* R4000, alpha */
    loop:
        ll r1, M[address];
        movi r2, 1;
                             // Can do arbitrary computation
        sc r2, M[address];
        begz r2, loop;
```

Using of Compare&Swap for queues

```
• compare&swap (&address, reg1, reg2) { /* 68000 */
    if (reg1 == M[address]) {
        M[address] = reg2;
        return success;
    } else {
        return failure;
    }
}
```

Here is an atomic add to linked-list function:

Implementing Locks with test&set

Another flawed, but simple solution:

```
int value = 0; // Free
Acquire() {
   while (test&set(value)); // while busy
}
Release() {
   value = 0;
}
```

- Simple explanation:
 - If lock is free, test&set reads 0 and sets value=1, so lock is now busy. It returns 0 so while exits.
 - If lock is busy, test&set reads | and sets value=| (no change)
 It returns |, so while loop continues.
 - When we set value = 0, someone else can get lock.
- Busy-Waiting: thread consumes cycles while waiting
 - For multiprocessors: every test&set() is a write, which makes value ping-pong around in cache (using lots of network BW)

Problem: Busy-Waiting for Lock

- Positives for this solution
 - Machine can receive interrupts
 - User code can use this lock
 - Works on a multiprocessor
- Negatives
 - This is very inefficient as thread will consume cycles waiting
 - Waiting thread may take cycles away from thread holding lock (no one wins!)
 - Priority Inversion: If busy-waiting thread has higher priority than thread holding lock ⇒ no progress!
- Priority Inversion problem with original Martian rover
- For semaphores and monitors, waiting thread may wait for an arbitrary long time!
 - Thus even if busy-waiting was OK for locks, definitely not ok for other primitives
 - Homework/exam solutions should avoid busy-waiting!



Multiprocessor Spin Locks: test&test&set

A better solution for multiprocessors:

```
int mylock = 0; // Free
Acquire() {
    do {
       while(mylock); // Wait until might be free
    } while(test&set(&mylock)); // exit if get lock
}

Release() {
    mylock = 0;
}
```

- Simple explanation:
 - Wait until lock might be free (only reading stays in cache)
 - Then, try to grab lock with test&set
 - Repeat if fail to actually get lock
- Issues with this solution:
 - Busy-Waiting: thread still consumes cycles while waiting
 - » However, it does not impact other processors!

Better Locks using test&set

- Can we build test&set locks without busy-waiting?
 - Can't entirely, but can minimize!
 - Idea: only busy-wait to atomically check lock value

```
int guard = 0;
int value = FREE;
```

```
Acquire() {
                               Release() {
                                  // Short busy-wait time
  // Short busy-wait time
                                  while (test&set(guard));
  while (test&set(guard));
                                  if anyone on wait queue {
  if (value == BUSY) {
                                    take thread off wait queue
    put thread on wait queue;
                                    Place on ready queue;
    go to sleep() & guard = 0;
                                  } else {
  } else {
                                    value = FREE;
    value = BUSY;
    quard = 0;
                                  quard = 0;
```

- Note: sleep has to be sure to reset the guard variable
 - Why can't we do it just before or just after the sleep?

Recall: Locks using Interrupts vs. test&set

Compare to "disable interrupt" solution

```
int value = FREE;
Acquire()
                               Release() {
  disable interrupts;
                                  disable interrupts;
  if (value == BUSY) {
                                  if (anyone on wait queue) {
    put thread on wait queue;
                                    take thread off wait queue
                                    Place on ready queue;
    Go to sleep();
                                  } else {
     // Enable interrupts?
                                    value = FREE;
  } else {
    value = BUSY;
                                  enable interrupts;
  enable interrupts;
Basically we replaced:
    - disable interrupts > while (test&set(guard));
```

-enable interrupts \rightarrow guard = 0;

Recap: Locks using interrupts

```
int value = 0;
                                             *Acquire() {
                                                // Short busy-wait time
                                                disable interrupts;
                     Acquire() {
                                                if (value == 1) {
                       disable interrupts;
                                                  put thread on wait-queue;
                                                  go to sleep() && Enab Ints
                                                } else {
lock.Acquire()
                                                  value = 1;
                                                  enable interrupts;
critical section;
lock.Release();
                     Release() {
                                              Release() {
                       enable interrupts;
                                                // Short busy-wait time
                                                disable interrupts;
                                                if anyone on wait queue {
                                                  take thread off wait-queue
                     If one thread in critical
                                                  Place on ready queue;
                                                } else {
                     section, no other
                                                  value = 0;
                     activity (including OS)
                                                enable interrupts;
                     can run!
```

Recap: Locks using test & set

```
int quard = 0;
                                              int value = 0;
                                             ►Acquire() {
                                                // Short busy-wait time
                                                while(test&set(guard));
                  int value = 0;
                                                if (value == 1) {
                  Acquire() {
                                                  put thread on wait-queue;
                    while(test&set(value));
                                                  go to sleep() & guard = 0;
                                                } else {
lock.Acquire();
                                                  value = 1;
                                                  quard = 0;
critical section;
lock.Release();
                  Release() {
                                             Release() {
                    value = 0;
                                                // Short busy-wait time
                                                while (test&set(quard));
                                                if anyone on wait queue {
                                                  take thread off wait-queue
                                                  Place on ready queue;
                                                } else {
                   Threads waiting to
                                                  value = 0;
                   enter critical section
                                                quard = 0;
                   busy-wait
```

Higher-level Primitives than Locks

- Goal of last couple of lectures:
 - What is right abstraction for synchronizing threads that share memory?
 - Want as high a level primitive as possible
- Good primitives and practices important!
 - Since execution is not entirely sequential, really hard to find bugs, since they happen rarely
 - UNIX is pretty stable now, but up until about mid-80s
 (10 years after started), systems running UNIX would crash every week or so concurrency bugs
- Synchronization is a way of coordinating multiple concurrent activities that are using shared state
 - This lecture and the next presents some ways of structured sharing


Semaphores



- Semaphores are a kind of generalized lock
 - First defined by Dijkstra in late 60s
 - Main synchronization primitive used in original UNIX
- Definition: a Semaphore has a non-negative integer value and supports the following two operations:
 - P(): an atomic operation that waits for semaphore to become positive, then decrements it by I
 - » Think of this as the wait() operation
 - V(): an atomic operation that increments the semaphore by I, waking up a waiting P, if any
 - » This of this as the signal() operation
 - Note that P() stands for "proberen" (to test) and V() stands for "verhogen" (to increment) in Dutch

Semaphores Like Integers Except

- Semaphores are like integers, except
 - No negative values
 - Only operations allowed are P and V can't read or write value, except to set it initially
 - Operations must be atomic
 - » Two P's together can't decrement value below zero
 - » Similarly, thread going to sleep in P won't miss wakeup from V even if they both happen at same time
- Semaphore from railway analogy
 - Here is a semaphore initialized to 2 for resource control:



Two Uses of Semaphores

Mutual Exclusion (initial value = 1)

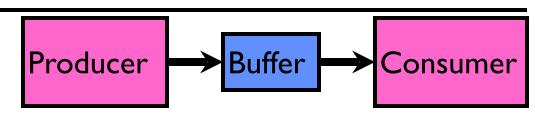
- Also called "Binary Semaphore".
- Can be used for mutual exclusion:

```
semaphore.P();
// Critical section goes here
semaphore.V();
```

Scheduling Constraints (initial value = 0)

- Allow thread I to wait for a signal from thread 2
 - thread 2 schedules thread I when a given event occurs
- Example: suppose you had to implement ThreadJoin which must wait for thread to terminate:

Producer-Consumer with a Bounded Buffer



- Problem Definition
 - Producer puts things into a shared buffer
 - Consumer takes them out
 - Need synchronization to coordinate producer/consumer
- Don't want producer and consumer to have to work in lockstep, so put a fixed-size buffer between them
 - Need to synchronize access to this buffer
 - Producer needs to wait if buffer is full
 - Consumer needs to wait if buffer is empty
- Example I: GCC compiler
 - -cpp | cc1 | cc2 | as | ld
- Example 2: Coke machine
 - Producer can put limited number of Cokes in machine
 - Consumer can't take Cokes out if machine is empty



Correctness constraints for solution

- Correctness Constraints:
 - Consumer must wait for producer to fill buffers, if none full (scheduling constraint)
 - Producer must wait for consumer to empty buffers, if all full (scheduling constraint)
 - Only one thread can manipulate buffer queue at a time (mutual exclusion)
- Remember why we need mutual exclusion
 - Because computers are stupid
 - Imagine if in real life: the delivery person is filling the machine and somebody comes up and tries to stick their money into the machine
- General rule of thumb:
 Use a separate semaphore for each constraint
 - -Semaphore fullBuffers; // consumer's constraint
 - -Semaphore emptyBuffers; // producer's constraint
 - -Semaphore mutex; // mutual exclusion

Full Solution to Bounded Buffer

```
Semaphore fullSlots = 0; // Initially, no coke
Semaphore emptySlots = bufSize;
                           // Initially, num empty slots
Semaphore mutex = 1;
                          // No one using machine
Producer(item) {
  \sim emptySlots.P();
                        // Wait until space
                          // Wait until machine free
   mutex.P();
   Enqueue(item);
   mutex.V();
   fullSlots.V();
                          // Tell consumers there is
                          // more coke
Consumer() {
                          // Check if there's a coke
   fullSlots.P();
   mutex.P();
                           // Wait until machine free
   item = Dequeue();
   mutex.V();
                          // tell producer need more
   emptySlots.V();
   return item;
```

Discussion about Solution

• Why asymmetry?

Decrease # of empty slots

Increase # of occupied slots

- Producer does: emptyBuffer.P(), fullBuffer.V()
- Consumer does: fullBuffer,P(), emptyBuffer.V()

Decrease # of occupied slots

Increase # of empty slots

- Is order of P's important?
- Is order of V's important?

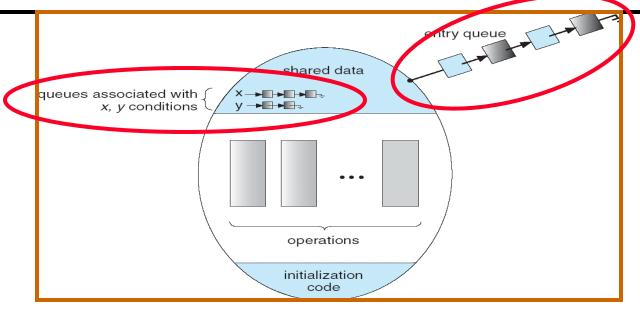
• What if we have 2 producers or 2 consumers?

```
Producer(item) {
    mutex.P();
    emptySlots.P();
    Enqueue(item);
    mutex.V();
    fullSlots.V();
}
Consumer() {
    fullSlots.P();
    mutex.P();
    item = Dequeue();
    mutex.V();
    emptySlots.V();
    return item;
}
```

Motivation for Monitors and Condition Variables

- Semaphores are a huge step up; just think of trying to do the bounded buffer with only loads and stores
 - Problem is that semaphores are dual purpose:
 - » They are used for both mutex and scheduling constraints
 - » Example: the fact that flipping of P's in bounded buffer gives deadlock is not immediately obvious. How do you prove correctness to someone?
- Cleaner idea: Use *locks* for mutual exclusion and *condition variables* for scheduling constraints
- Definition: Monitor: a lock and zero or more condition variables for managing concurrent access to shared data
 - Some languages like Java provide this natively
 - Most others use actual locks and condition variables

Monitor with Condition Variables



- Lock: the lock provides mutual exclusion to shared data
 - Always acquire before accessing shared data structure
 - Always release after finishing with shared data
 - Lock initially free
- Condition Variable: a queue of threads waiting for something inside a critical section
 - Key idea: make it possible to go to sleep inside critical section by atomically releasing lock at time we go to sleep
 - Contrast to semaphores: Can't wait inside critical section

Simple Monitor Example (version 1)

• Here is an (infinite) synchronized queue

```
Lock lock;
Queue queue;
AddToQueue(item) {
                   // Lock shared data
  lock.Acquire();
  queue.enqueue(item); // Add item
  lock.Release();
                // Release Lock
RemoveFromQueue() {
  item = queue.dequeue();// Get next item or null
  lock.Release();  // Release Lock
  return(item);
                     // Might return null
```

- Not very interesting use of "Monitor"
 - It only uses a lock with no condition variables
 - Cannot put consumer to sleep if no work!

Condition Variables

- How do we change the RemoveFromQueue() routine to wait until something is on the queue?
 - Could do this by keeping a count of the number of things on the queue (with semaphores), but error prone
- Condition Variable: a queue of threads waiting for something inside a critical section
 - Key idea: allow sleeping inside critical section by atomically releasing lock at time we go to sleep
 - Contrast to semaphores: Can't wait inside critical section
- Operations:
 - Wait (&lock): Atomically release lock and go to sleep. Re-acquire lock later, before returning.
 - Signal (): Wake up one waiter, if any
 - Broadcast (): Wake up all waiters
- Rule: Must hold lock when doing condition variable ops!
 - In Birrell paper, he says can perform signal() outside of lock IGNORE HIM (this is only an optimization)

Complete Monitor Example (with condition variable)

• Here is an (infinite) synchronized queue

```
Lock lock;
Condition dataready;
Queue queue;
AddToQueue(item) {
  lock.Acquire();
                         // Get Lock
  queue.enqueue(item);  // Add item
  lock.Release();
                        // Release Lock
RemoveFromQueue() {
                          // Get Lock
  lock.Acquire();
  while (queue.isEmpty()) {
    dataready.wait(&lock); // If nothing, sleep
  item = queue.dequeue();    // Get next item
  lock.Release();
                       // Release Lock
  return(item);
```

Mesa vs. Hoare monitors

Need to be careful about precise definition of signal and wait.
 Consider a piece of our dequeue code:

```
while (queue.isEmpty()) {
    dataready.wait(&lock); // If nothing, sleep
}
item = queue.dequeue(); // Get next item

- Why didn't we do this?
if (queue.isEmpty()) {
    dataready.wait(&lock); // If nothing, sleep
}
item = queue.dequeue(); // Get next item
```

- Answer: depends on the type of scheduling
 - Hoare-style (most textbooks):
 - » Signaler gives lock, CPU to waiter; waiter runs immediately
 - » Waiter gives up lock, processor back to signaler when it exits critical section or if it waits again
 - Mesa-style (most real operating systems):
 - » Signaler keeps lock and processor
 - » Waiter placed on ready queue with no special priority
 - » Practically, need to check condition again after wait

Summary (1/2)

- Important concept: Atomic Operations
 - An operation that runs to completion or not at all
 - These are the primitives on which to construct various synchronization primitives
- Talked about hardware atomicity primitives:
 - Disabling of Interrupts, test&set, swap, compare&swap, load-locked & store-conditional
- Showed several constructions of Locks
 - Must be very careful not to waste/tie up machine resources
 - » Shouldn't disable interrupts for long
 - » Shouldn't spin wait for long
 - Key idea: Separate lock variable, use hardware mechanisms to protect modifications of that variable

Summary (2/2)

- Semaphores: Like integers with restricted interface
 - Two operations:
 - » P(): Wait if zero; decrement when becomes non-zero
 - » V(): Increment and wake a sleeping task (if exists)
 - » Can initialize value to any non-negative value
 - Use separate semaphore for each constraint
- Monitors: A lock plus one or more condition variables
 - Always acquire lock before accessing shared data
 - Use condition variables to wait inside critical section
 - » Three Operations: Wait(), Signal(), and Broadcast()